**TROMBONE** 

2025

## Instructions:

- 1. Please record a video of you playing the audition materials (below). A video you make with your phone is fine.
- 2. At the beginning of the video, please state your name before you start playing.
- 3. After you complete your audition, please retitle the file with your name and instrument for example: Your.Name.Trombone
- 4. Before April 1<sup>st</sup>, Share that video with VaAM2025@Gmail.com Make sure that you give permission to share the video with anyone with the link.
- 5. Have a great day knowing that you are going to be performing in Europe in the Summer of 2025!

If you have any issues, please email us.

Please record YOUR D Major Scale and YOUR Bb Major Scale and the Chromatic Scale


Then record the following excerpts:

**#1 - RECORD THE WHOLE EXCERPT (**MM=120):

## WASHINGTON POST



#2 – WASHINGTON POST, RECORD 26 TO SECOND ENDING PLAYING 1<sup>ST</sup> PART – UPPER NOTES (6/8 MARCH, MM=112):




March

## THE STARS and STRIPES FOREVER


(1896)1st Trombone **JOHN PHILIP SOUSA** March Tempo. ff [poco] 15 21 28 [Play] 35 42 TRIO. CAX 50 p

#4– STARS & STRIPES, RECORD 70 THE END, PLAYING 1<sup>ST</sup> PART – UPPER NOTES (MM=120, NO REPEATS, 2<sup>ND</sup> ENDINGS):





#6 – WASHINGTON POST, RECORD 26 TO SECOND ENDING PLAYING 1<sup>ST</sup> PART – UPPER NOTES (6/8 MARCH, MM=112):



- 1. After you complete your audition, please retitle the file with your name and instrument for example: Your.Name.Trombone
- 2. Before April 1<sup>st</sup>, Share that video with VaAM2025@Gmail.com Make sure that you give permission to share the video with anyone with the link.
- 3. Have a great day knowing that you are going to be performing in Europe in the Summer of 2025!

If you have any issues, please email us.