

# F Horn

# 2025

#### Instructions:


- 1. Please record a video of you playing the audition materials (below). A video you make with your phone is fine.
- 2. At the beginning of the video, please state your name before you start playing.
- 3. After you complete your audition, please retitle the file with your name and instrument for example: Your.Name.FHorn
- 4. Before April  $1^{st}$ , Share that video with VaAM2025@Gmail.com . Make sure that you give permission to share the video with anyone with the link.
- 5. Have a great day knowing that you are going to be performing in Europe in the Summer of 2025!

If you have any issues, please email us.


## Please record YOUR C Major Scale and YOUR Eb Major Scale and the Chromatic Scale

Then record the following excerpts:

#1 – STARS & STRIPES, RECORD MEASURES 70 TO 95 – PLAYING THE FIRST PART, UPPER NOTES (MM=120, NO REPEATS): If you prefer not to play the first part, play lower notes




#2 – Conga 3 to 5 after P and 11-13 after P (MM=100)





#3 – BEGUINE FOR BAND, RECORD PICK UP TO LETTER F TO LETTER H (MM=132):



#4 – BEGUINE FOR BAND, RECORD LETTER L TO THE END – PLAYING THE FIRST PART, UPPER NOTES (MM=132): (unless you prefer not to play first part, then play lower notes)



## #4 – Fanfare for a new Era 71 TO THE END –(MM=144):



- 1. After you complete your audition, please retitle the file with your name and instrument for example: Your.Name.FHorn
- 2. Before April 1<sup>st</sup>, Share that video with  $\underline{VaAM2025@gmail.com}$ . Make sure that you give permission to share the video with anyone with the link.
- 3. Have a great day knowing that you are going to be performing in Europe in the Summer of 2025!

If you have any issues, please email us.